

Economic Analysis

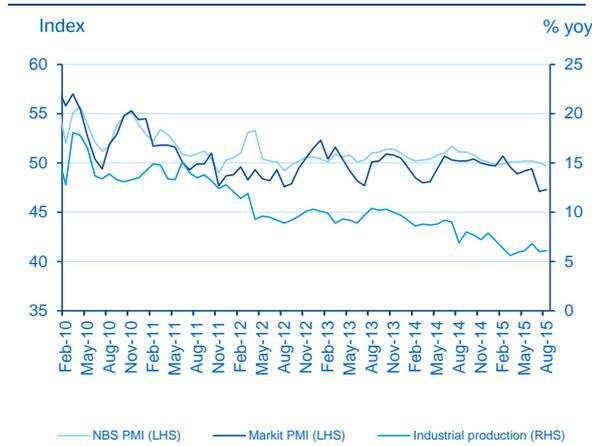
Lackluster August activity indicators call for more policy easings

Jinyue Dong

China's National Bureau of Statistics (NBS) yesterday announced a batch of economic activity indicators for August, including industrial production (IP), retail sales and urban fixed asset investment (FAI, ytd). No significant pick-up signal has been shown by the August outturns yet. In particular, FAI, which indicates the confidence of investors, further slipped to 10.9% y/y in August from 11.2% y/y in July. In addition, the industrial production's marginal pick-up is still weak. Looking ahead, we anticipate that the authorities will deploy more policy easings (in particular more cuts in Required Reserve Ratio and fiscal spending) to spur domestic demand. We maintain our recently adjusted growth projection to 6.7% for this year, and 6.2% for 2016.

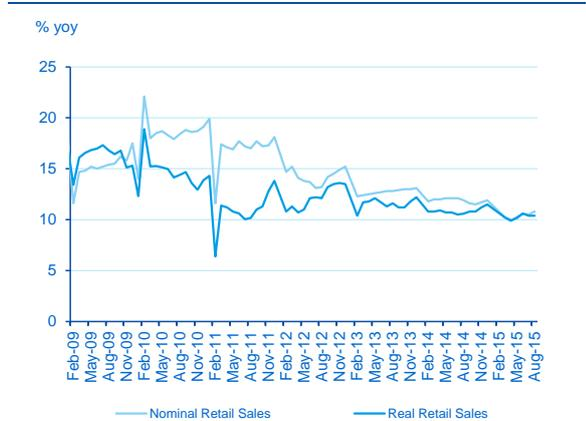
- **Industrial production and FAI are both lower than market expectations.** Industrial production (Figure 1) marginally picked up to 6.1% y/y in August from 6.0% y/y in July, but was still below the market expectation of 6.5% y/y. A number of factors contribute to this marginal increase, including electric power sector, the chemical sector and especially, the high-tech sector. However, the pick-up is still weak given the base effect. In the meantime, urban total fixed asset investment growth declined to 10.9 % y/y ytd (Consensus: 11.2% y/y ytd), down from 11.2% ytd y/y in July (Figure 2). The drop of FAI is mainly due to the de-stocking process of the real estate sector, thus new property investment has been sluggish. Moreover, manufacturing investment is still lackluster in the midst of weak external demand and over-capacity problems in several industries.
- **Retail sales picked up, but price effect plays its role.** Among the economic headwinds, the only silver lining comes from retail sales, which increased to 10.8% y/y in August (Prior: 10.5% y/y; Consensus: 10.6% y/y). The main driver of retail sales is the significant increase of online shopping and communication equipment, both of which maintained around 30% y/y growth. However, we should also notice that the "retail sales" is a nominal indicator, subject to the movement of price levels. After excluding the price effect, we find that the growth rate of real retail sales is flat with the outturn in the previous month.
- **On the policy front, we expect more easing measures throughout the rest of 2015 to sustain growth.** On the front of monetary policy, the prospective FED's interest rate hike and China's RMB devaluation have given rise to new uncertainties in the financial markets and constrain the PBoC from trimming interest rate. Therefore, the PBoC is likely to rely on the quantitative tools such as the RRR cuts and a number of unconventional monetary tools (namely selective RRR cuts, short-and-medium term liquidity facility, the Central Bank refinancing to commercial banks, etc) to spur domestic demand. On the fiscal front, the thrust should be to avoid sharp fiscal consolidation at the local government level. The authorities could further relax some tightening measures imposed on local government borrowing as well as expand the central government's fiscal deficit in the second half of the year. In addition to infrastructure investment, the authorities could consider more tax cuts for the corporate sector and increase public spending on social welfare. (Figure 4)

Figure 1
Industrial production marginally picked up but still of weak foundation to recover



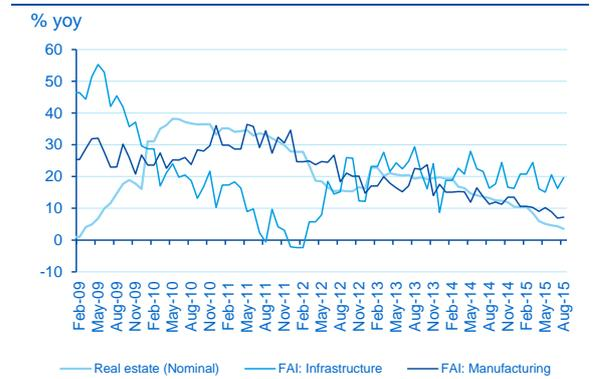
Source: CEIC and BBVA Research

Figure 3
Retail sales is beating both market expectation and the prior reading



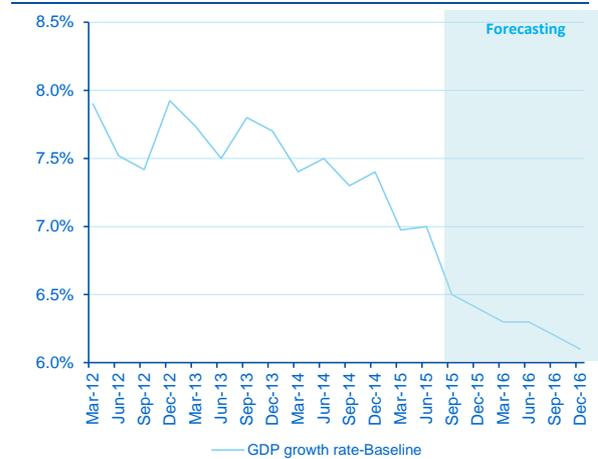
Source: CEIC and BBVA Research

Figure 2
FAI dropped significantly, both real estate and manufacturing investment are sluggish



Source: CEIC and BBVA Research

Figure 4
We maintain our 2015 growth forecasting at 6.7%, and 6.2% for 2016



Source: CEIC and BBVA Research

DISCLAIMER

This document has been prepared by BBVA Research Department, it is provided for information purposes only and expresses data, opinions or estimations regarding the date of issue of the report, prepared by BBVA or obtained from or based on sources we consider to be reliable, and have not been independently verified by BBVA. Therefore, BBVA offers no warranty, either express or implicit, regarding its accuracy, integrity or correctness.

Estimations this document may contain have been undertaken according to generally accepted methodologies and should be considered as forecasts or projections. Results obtained in the past, either positive or negative, are no guarantee of future performance.

This document and its contents are subject to changes without prior notice depending on variables such as the economic context or market fluctuations. BBVA is not responsible for updating these contents or for giving notice of such changes.

BBVA accepts no liability for any loss, direct or indirect, that may result from the use of this document or its contents.

This document and its contents do not constitute an offer, invitation or solicitation to purchase, divest or enter into any interest in financial assets or instruments. Neither shall this document nor its contents form the basis of any contract, commitment or decision of any kind.

In regard to investment in financial assets related to economic variables this document may cover, readers should be aware that under no circumstances should they base their investment decisions in the information contained in this document. Those persons or entities offering investment products to these potential investors are legally required to provide the information needed for them to take an appropriate investment decision.

The content of this document is protected by intellectual property laws. It is forbidden its reproduction, transformation, distribution, public communication, making available, extraction, reuse, forwarding or use of any nature by any means or process, except in cases where it is legally permitted or expressly authorized by BBVA.